6/3, AZOVSKAYA STREET MOSCOW, RUSSIA, 117149 +7 499 744 66 56 WWW.MCCLINICS.COM





MD MEDICAL GROUP



RENAISSANCE CAPITAL'S 25th ANNUAL RUSSIA INVESTOR CONFERENCE

June, 2021

DISCLAIMER

IMPORTANT NOTICE

The information, statements and opinions contained in this presentation do not constitute a public offer under any applicable legislation or an offer to sell or solicitation of any offer to buy any securities or financial instruments or any advice or recommendation with respect to such securities or other financial instruments.

FORWARD-LOOKING STATEMENTS

This presentation contains forward looking statements, which are based on the Company's current expectations and assumptions and may involve known and unknown risks and uncertainties that could cause actual results, performance or events to differ materially from those expressed or implied in such statements. The forward looking statements contained

in this presentation are based on past trends or activities and should not be taken as a representation that such trends or activities will continue in the future. It is believed that the expectations reflected in these statements are reasonable, but they may be affected by a number of variables which could cause actual results or trends to differ materially, including, but not limited to: conditions in the market, market position of the Company, earnings, financial position, cash flows, return on capital and operating margins, anticipated investments and economic conditions; the Company's ability to obtain capital/additional finance; a reduction in demand by customers; an increase in competition; an unexpected decline in revenue or profitability; legislative, fiscal and regulatory developments, including, but not limited to, changes in environmental and health and safety regulations; exchange rate fluctuations; retention of senior management; the maintenance of labour relations; fluctuations in the cost of input costs; and operating and financial restrictions as a result of financing arrangements.

No statement in this presentation is intended to constitute a profit forecast, nor should any statements be interpreted to mean that earnings or earnings per share will necessarily be greater or lesser than those for the relevant preceding financial periods for the Company. Each forward looking statement relates only as of the date of the particular statement. Except as required by the Listing Rules, the Disclosure and Transparency Rules,

the Prospectus Rules, the London Stock Exchange or otherwise by law, the Company expressly disclaims any obligation or undertaking to release publicly any updates or revisions to any forward looking statements contained herein to reflect any change

or revisions to any forward looking statements contained herein to reflect any change in the Company's expectations with regard thereto or any change in events, conditions or circumstances on which any such statement is based.

FINANCIAL AND OPERATIONAL RESULTS

FINANCIAL AND OPERATIONAL RESULTS FOR Q1 OF 2021

REVENUE BY TYPE

5,766

MLN RUB REVENUE

+ 40% (Q1 2021/Q1 2020)

MLN RUB (IN-PATIENT DAYS) + 143% (Q1 2021/Q1 2020)

MLN RUB (OUT-PATIENT DAYS) + 6 % (Q1 2021/Q1 2020)

OPERATIONAL INDICATORS

618

MLN RUB (DELIVERIES) + 14% (Q1 2021/Q1 2020)

857

MLN RUB (IVF CYCLES) - 2 % (Q1 2021/Q1 2020) 1,946

DELIVERIES + 11% (Q1 2021/Q1 2020)

40,862

IN-PATIENT DAYS + 75% (Q1 2021/Q1 2020) 3,586

IVF CYCLES - 9 % (Q1 2021/Q1 2020)

439,865

OUT-PATIENT DAYS + 2% (Q1 2021/Q1 2020)

FINANCIAL AND OPERATIONAL RESULTS FOR THE 12 MONTHS OF 2020

2,943

NET DEBT

-17% (31.12.20/31.12.19)

FINANCIAL RESULTS GROUP

19,133

MLN RUB REVENUE +18% (12m2020/12m2019)

3,904

MLN RUB CAPEX

-2% (12m2020/12m2019)

GROUP

OPERATIONAL INDICATORS

7,759

DELIVERIES +4% (12m2020/12m2019)

15,264

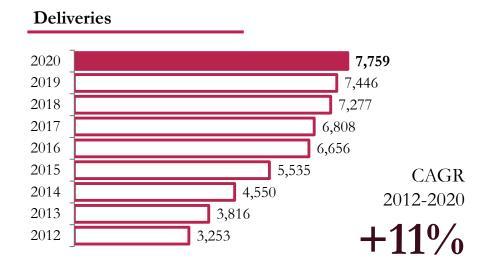
IVF CYCLES -15% (12m2020/12m2019)

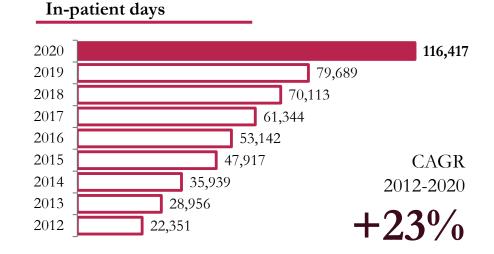
116,417

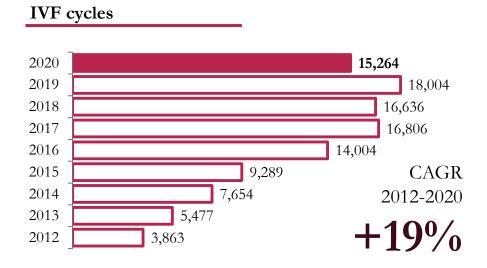
IN-PATIENT DAYS +46% (12m2020/12m2019) 1,613,630

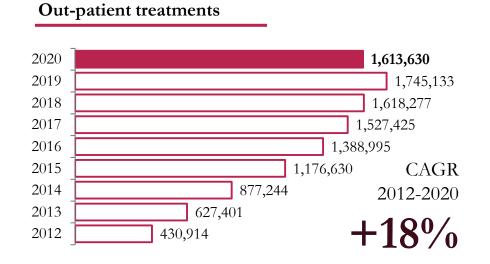
ADMISSIONS -8% (12m2020/12m2019)

2012-2020: DYNAMIC GROWTH OF OPERATIONAL INDICATORS



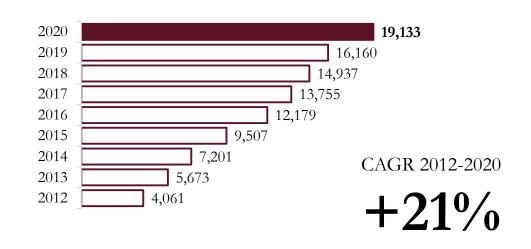




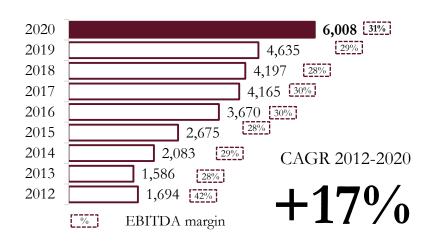


2012-2020: FINANCIAL RESULTS DYNAMICS

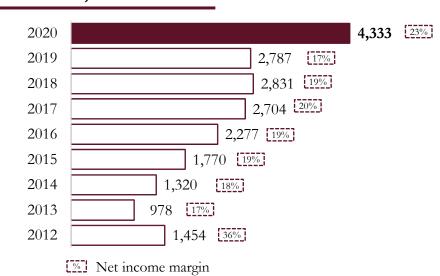
Revenue, mln RUB



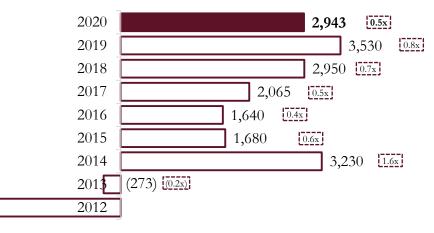
EBITDA, mln RUB



Net income, mln RUB



Net debt, mln RUB

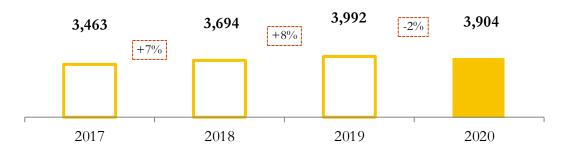


Net debt / EBITDA

(1.2x) (2,054)

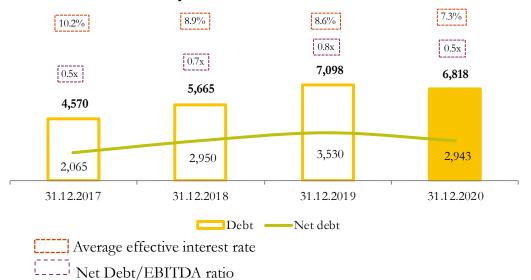
STABLE FINANCIAL POSITION

CAPEX dynamics, RUB mln



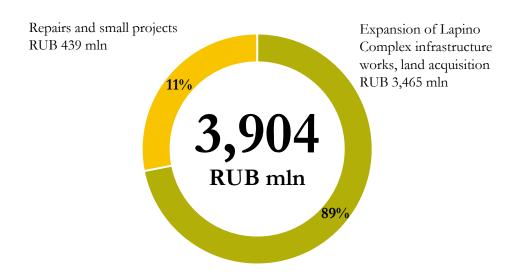
Capital expenditure comprised RUB 3,904 mln (RUB 3,992 mln for 12m2019). This was, mainly, related to the development of the Lapino medical complex: construction and equipment purchase for Lapino-2 and Lapino-4, infrastructure works, additional land acquisition

Debt and net debt dynamics, RUB mln*

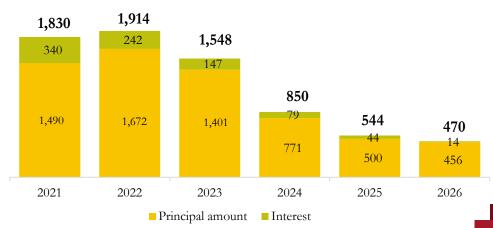


* The amount of Debt includes the leasing obligations in 2020 and 2019 in accordance with the requirements of IFRS 16 (31.12.2020: RUB 508 mln; 31.12.2019: RUB 650 mln)

CAPEX structure 12m2020

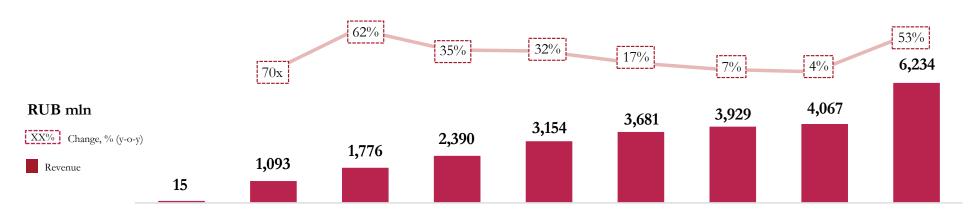


Bank loans repayment schedule, RUB mln



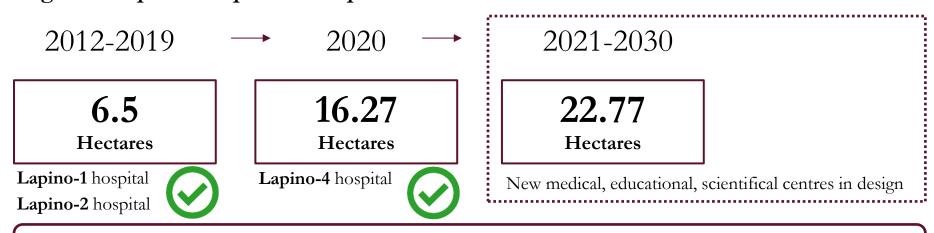
MULTIDISCIPLINARY COMPLEX LAPINO

LAPINO COMPLEX HIGHLIGHTS



	2012	2013	2014	2015	2016	2017	2018	2019	2020
Area, sq.m.	42,000	42,000	42,000	42, 000	42,000	42,000	42,000	42,000	60,500
Beds	191	191	191	191	191	191	191	191	311
Beds	171	171	171	171	171	171	171	171	511

Stages of Lapino complex development



Lapino gradual land expansion aimed at creating large scale multipurpose cluster with various functionality

MULTIFUNCTIONAL HOSPITAL LAPINO-1 LAUNCHED IN NOVEMBER 2012

CAPEX LAPINO - 1

5.2 RUB bln

Full cycle medical service including:

- Paediatric Clinical Diagnosis Centre
- Treatment and Diagnosis Centre
- Surgery
- Radiation Diagnosis Centre
- Traumatology and Orthopaedics

- Cardiology Centre
- Women's Centre
- Obstetrics
- Cosmetic and Rehabilitation Department



42,000 Sq m

Beds

191

28,470 In-patient days 15,000

3,000 **Deliveries Surgeries**

639,540

Out-patient treatments

MULTIFUNCTIONAL HOSPITAL LAPINO-2 INAGURATED IN SEPTEMBER 2020

CAPEX LAPINO - 2

3.9 RUB bln.

Surgical building Lapino-2 includes:

- State of the art oncology center which includes:
- Full cycle medical service, including chemotherapy, oncohematology, general oncology, thoracoabdominal oncology, coloproctology, oncogeneacology, oncourology, head and neck tumors;
- 250 admissions per shift;
- 18,000 cycles of chemotherapy per year
- Patients will be treated on a commercial basis and under the MHI program

- Diagnostical and in-patient departments
- Hemodialysis department
- Intensive care unit with 13 beds
- 6 operating theatres for planned surgeries
- 2 operating theatres for emergency surgeries
- Stomatology, incl. oral and maxillofacial surgery
- A state-of-the-art microbiological laboratory offering a full range of diagnostic testing



18,500

beds

40,000 in-patient days 12,000 surgeries

180,000

out-patient treatments 11

MULTIFUNCTIONAL MEDICAL CENTRE LAPINO-4 LAUNCHED IN FEBRUARY 2021

CAPEX LAPINO - 4

 $695_{\text{RUB mln}}$

Lapino-4 includes:

- New 2-storey multifunctional medical centre intended to treat patients with infections, including coronavirus patients
- Highly professional medical care, including patients with surgical pathology complicated by COVID-19 and maternity patients
- CT department

- All wards fitted with equipment to provide patients with oxygen
- An efficient and safe flow of patients due to carefully planned logistics outside and inside the building
- World-class equipment produced by GE, Hamilton, B.Braun, Olympus













4,200 sq m

100
Beds

12
Intensive care beds

130 New jobs created

3

STRATEGIC OUTLOOK

VERTICALLY INTEGRATED SYSTEM OF DELIVERY OF HEALTHCARE SERVICES

Surface: $15,000 - 40,000 \text{ m}^2$ Type of service: • Outpatient visits Diagnostics Surgery operations **Surface :** $1,500 - 3,000 \text{ m}^2$ In-patient care Type of service: Post-hospital rehabilitation **HOSPITALS** Outpatient visits – general practice • Diagnostics Medical manipulations CONSULTATIVE AND DIAGNOSTIC **CENTERS Surface:** $150 - 300 \text{ m}^2$ Type of service: • Outpatient visits **OUT-PATIENT CLINICS** "CLOSE TO HOME"

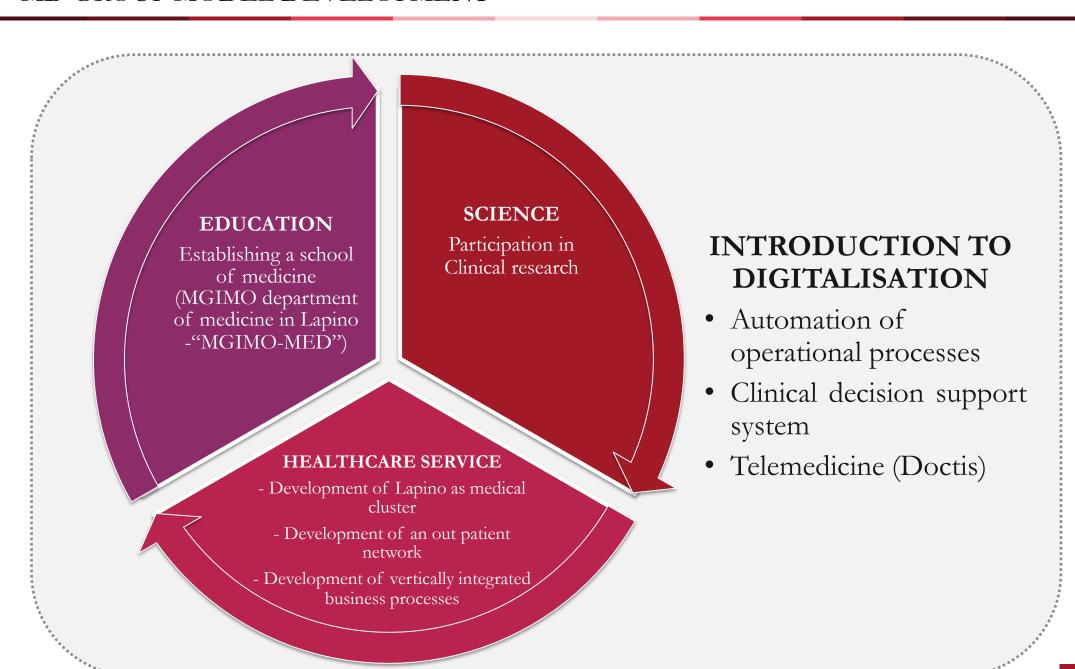
Ageing population and birth-rate drop

Deficiencies in health care system

Targeted screening
Comprehensive diagnostic
Creation of competence centers on the basis of the
Hospital group:

- CVD
- Oncology
- Neurology
- Orthopedics and traumatology
- Psychiatrics and Addiction treatments
- Rheumatology
- Endocrinology
- Allergiology
- Pulmonology
- Rehabilitation

Implementation of innovative diagnostics and treatment
Training of qualified personnel
Digitalization: standardization, decision support, control of outcomes



• Development of healthcare services aimed at treating an ageing population Leveraging existing • Vertical integration and the development of a full cycle medical care assets · Attracting medical tourists to the regional hubs of the Group located in Moscow, Samara, Novosibirsk, Ufa and Tyumen • Development of the new territories in Lapino with the creation of a unique medical cluster Future projects • Development of an out-patient network in the regions of the Group's hospitals presence • Dividends payment twice a year Cash flow allocation • Repayment of debts • New assets acquisition (M&A)

4

MDMG OVERVIEW

MD MEDICAL GROUP'S DIVIDEND HISTORY

Period	Dividend payment approval	Record date	Payout date	Total Dividends, thsd RUB	Dividends per GDR, RUB
2020	22.04.2021	05.05.2021	25.05.2021	1 427 375	19
6 m 2020	04.09.2020	18.09.2020	20.10.2020	736 225	9.80
2019	03.09.2020	16.09.2020	13.10.2020	1 389 813	18.50
2018	23.04.2019	24.05.2019	25.06.2019	800 081	10.65
2017	17.04.2018	25.04.2018	22.05.2018	450 750	6.00
6 m 2017	08.09.2017	19.09.2017	24.10.2017	350 834	4.67
2016	21.04.2017	28.04.2017	23.05.2017	338 063	4.50
6 m 2016	02.09.2016	09.09.2016	18.10.2016	285 475	3.80
2015	15.04.2016	22.04.2016	20.05.2016	500 333	6.66
2014	05.06.2015	05.06.2015	03.07.2015	301 251	4.01
2013	23.05.2014	23.05.2014	30.05.2014	189 883	2.53
2012	07.06.2013	07.06.2013	12.06.2013	301 702	4.02

MD Medical Group is a leading provider in the highly attractive Russian private healthcare service market

#1

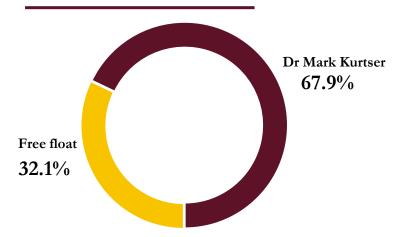
IN TERMS OF SERVICES OFFERED

BY THE NUMBER OF PRIVATE MULTI-FUNCTIONAL HOSPITALS

IN TERMS OF NATIONWIDE PRESENCE, CURRENTLY OPERATING IN 25 REGIONS

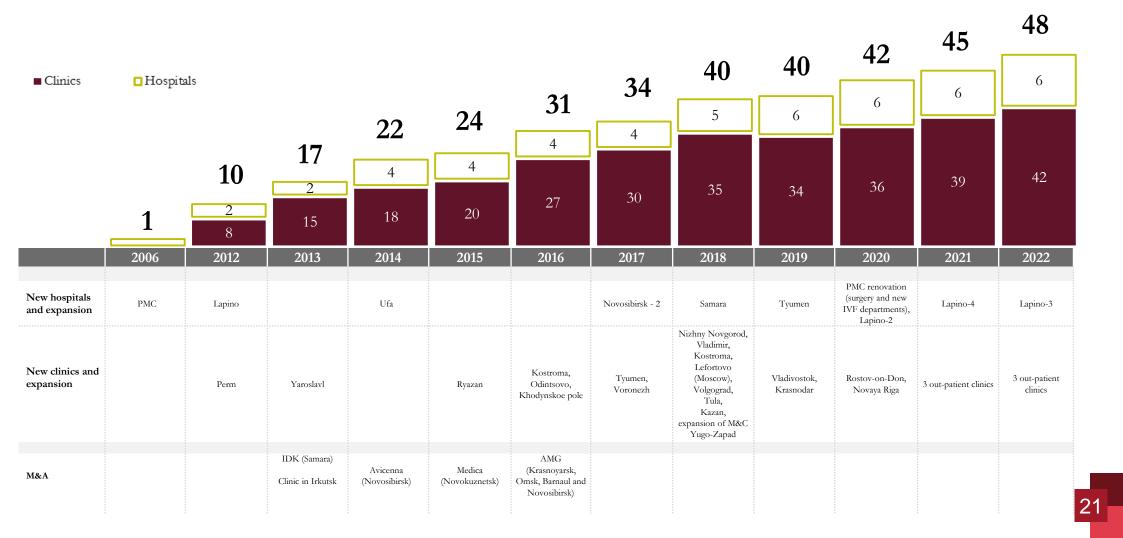
75,125,010 the total number of shares outstanding





- One of the TOP private medical companies in Russia by financial results
- Company's shares are listed on the London Stock Exchange and MOEX (since November 9 2020)
- Track record since IPO demonstrates operational and financial sustainability
- Well established brand with strong national stat
- Team of highly qualified doctors and competent managers for all projects with large experience in building and launching multifunctional hospitals from scratch
- Balanced strategy: combination of large greenfield hospital projects with a wide network of clinics providing core services benefiting from economy of scale
- Highly effective performance during the pandemic demonstrated
 Company's readiness to operate successively in extraordinary situations

With hospitals and clinics in 25 regions of Russia, we operate the most widespread private network of healthcare facilities across the country



MDMG: LARGEST REGIONAL NETWORK OF MEDICAL FACILITIES IN RUSSIA





Radiation diagnostics Ultrasound diagnostics Laboratory diagnostics

SURGERY

Cardiology
Traumatology and orthopedics
General surgery
Urology
Neurosurgery
Plastic surgery
Dentofacial surgery & Stomatology

ONCOLOGY

Full cycle of cancer treatment: chemotherapy oncohematology general oncology thoracoabdominal oncology coloproctology oncogynaecology oncourology head and neck tumors

Delivering high-quality health care throughout Russia

OTHER MEDICAL SERVICES

Deliveries
IVF
Pregnancy management
Operative gynaecology

Miscarriage treatment Adult Clinic Surgical treatment of infertility

Preimplantation genetic diagnosis Paediatric's clinic Children's intensive care Department of Older Children Ambulance at home

STRONG PERFORMANCE DURING PANDEMIC

March 2020/2021: almost 3,000 patients with Covid-19 symptoms received

medical treatment at the Lapino hospitals



- March 2020: Lapino-1 hospital quickly converted into an anti-covid centre with other patients transferred to the MD Group hospital in Moscow. Resumed normal activities in June 2020
- The newly opened state-of-the-art lab has begun conducting an array of PCR COVID tests with their total number reaching 184,000 by **March 2021**
- September 2020: immediately after inauguration Lapino-2 starts treating coronavirus patients at the start of the "second COVID wave"
- **February 2021:** launch of Lapino-4 with 100 beds as a specialized centre for infectious diseases, including COVID-19
- Company achieved strong results in recovery of infected patients demonstrating advantages of a competent team of doctors, nurses and personnel
- Gained valuable experience in treating a large inflow of patients of all ages, including pregnant women, further expanding its medical competences
- Strengthened customer loyalty and brand reputation by offering in-demand medical services on a high level
- Prepared to face similar extraordinary situations, including potential new waves of COVID-19

NUMBER OF HOSPITALISED PATIENTS* NUMBER OF PREGNANT PATIENTS
WITH COVID-19 TREATED*

NUMBER
OF NEWBORNS*

2,950

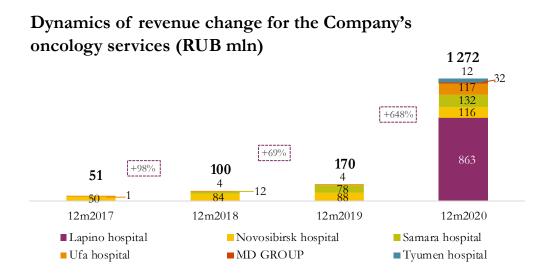
257

76

ONCOLOGY SERVICE: DYNAMIC DEVELOPMENT

- In 2020 the oncological service of the Company was expanded considerably as a response to a growing demand from patients
- In the forefront of this strategic decision was the creation of a high-tech oncological Centre at the Lapino-2 hospital
- In order to service the new Centre a team of leading Russian oncologists joined the Company in the summer of 2020
- Today the Centre provides a full cycle of medical care of the highest qualityfrom screening and diagnosis verification to high-tech oncosurgical care, chemoradiotherapy and oncological rehabilitation
- Core feature of the new service: adherence to modern world protocols for diagnosis and treatment, obligatory use of modern molecular biological methods for verifying the diagnosis and the use of this data while prescribing innovative anticancer therapy
- A modern centralized pathomorphological service allowing molecular biological studies, as well as the departments for anticancer drug therapy, were in place
- Patients can receive anticancer therapy and undergo operations in the format of MHI which share constitutes 85% in oncology revenue

Development of the oncological service contributes to the increase of the flow of patients with other medical problems



All six hospitals of the Group have been gradually building up revenue from oncological services with the Lapino-2 (RUB +863 mln), hospital being the main driver due to the opening of a special Oncology Centre in 2020



CONTACTS



111, LAPINO VILLAGE,
ODINTSOVO DISTRICT,
MOSCOW REGION
+7 495 526 60 60
WWW.MCCLINICS.RU
WWW.MCCLINICS.COM

Dmitry Yakushkin

Head of Investor Relations

+7 (495) 139 87 40 ext. 16329

ir@mcclinics.ru

Elena Ivleva

Investor Relations manager

+7 (495) 139 87 40 ext. 16353

e.ivleva@mcclinics.ru